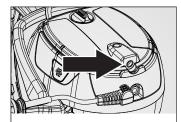
# **Quick Guide**

### Local 2 - Two-way Communication Radio Headset





## Charging

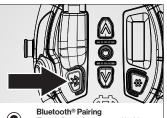
Charge product prior to first use. Plug the charging cable into headset and plug the USB connector into a USB power source.





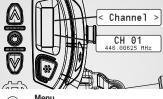
ON/OFF

ON - Press ON/OFF button (①) until the display lights up. OFF - Press and hold on/off button for 4 sec, (guide voice say power off).





To pair first unit, press and hold Bluetooth® button för 4 sec until it flashes blue (guide voice says pairing Bluetooth®).



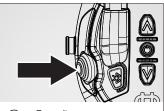




Press ON/OFF button to open menu. Use the up and down buttons < > to navigate in menu. To edit, press ON/ OFF button. To go back to home screen press and hold ON/OFF



button 4 sec.





#### Transmit

Push to talk. Double press to toggle VOX ON/OFF





#### Active listening LD

Press LD button to switch the LD function ON. Press to adjust volume in 5 steps, 1-2-3-4-Max-1-2-3... Press and hold LD button for 4 sec to switch LD OFF.